

How to setup User Profile and Password

Contents

New requirements for user setup	1
·	
User's first time login	4
Forgot User Name/Password steps	7

New requirements for user setup

When a user logs in, if their email, office phone or security question and answer is not filled out, it will automatically bring them to My Profile page. A message instructing users to update their profile, email and security question will be displayed. Also at the same time user can select the notifications they would like to receive.

Any user that has NOT set their security question will be asked to do so.





My.				

Please update your profile, and be sure your email and security question are configured. Please also select the notifications you would like to receive.

Marie Const.	Bill Swee	ton.48	
My liner information			
	West Password	Change Password	
	What incution do you work at?	Adapta +	
		Date of Anniversary	
	Security Answer		- 77
My Contact Reformation	CONTRACTOR !		
	E-Mail	Ē	i i
	Office Phone Ext		
	Cell Phone	T ¹	
	PDA		
	Pager	i i	
	Cell Email	·	
	Office Fax		

The event notification section has also changed.



Users can still select specific 'Event Notifications' or select 'All' with one click.



To select ALL a user can click the box with the lacksquare To unselect ALL click the lacksquare

Suggest items are:

Shipment Posted OR Shipment Posted (short version) **one or the other** If you select both, you will get 2 emails with the same data, in different formats.

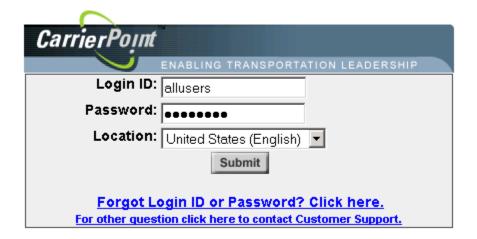
I was selected for a shipment
One of my shipments has been cancelled
Shipment requirements changed
Shipment Details Updated
Shipment Accessorial have changed
I was scheduled for an appointment
Customer Appointment Scheduled



One of my appointments was rescheduled
One of my appointments was cancelled
Late for DockMaster appointment
Messages sent from shipper
POD request
Shipment status update request
Manually assigned Load pending acknowledgement



User's first time login

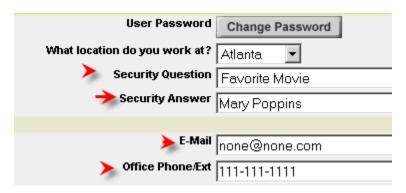


My Profile Setup

Please update your profile, and be sure your small and security question are configured. Please also select the notifications you would like to receive.



These are required.

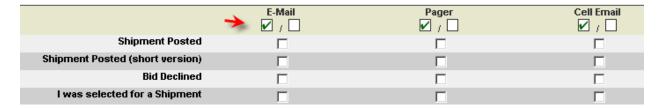




Next users should select event notifications they want. None are required.



By clicking the checked box, you will select ALL events. Clicking the unchecked box will deselect ALL



The remaining items should be selected according to user preference.

My Event Notification Time Preferences						
	On these days Sunday					
	IP Monday					
	₽ _{Tuesday}					
	✓ Weinesday					
	□ Thursday					
	I Friday					
	₩ Saturday					
	F Anytime					
	C No emails generated between the hours of AM and AM					
ly Screen Preferences and Defaults	Default posting shipper Arry					
	Default posting shapper Any					
	Number of results per page 5 🖃					
	Filter for View Shipments All					
	Sort for View Shipments DSM#					
	View Shipments Posted in the Last week					
	FM Post Default Equipment 5 Ton Truck					
	Stop Display Sort Criteria By Stop Sequence Number					
	Default Freight Match Template None •					
	Default Identifer used in BSM Search					

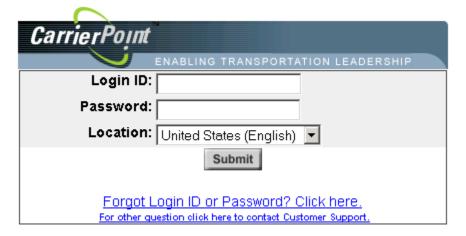




When finished, click Submit.



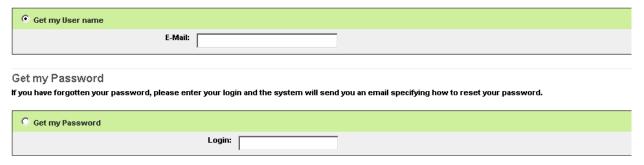
Forgot User Name/Password steps



Carrier Point User Name / Password Help

Get my User name

If you have forgotten your user name, please enter your email and the system will help you figure it out.



Submit Go Back
Customer Support

User name retrieval

Carrier Point User Name / Password Help

Your User Names have been e-mailed to the e-mail address you provided.



Password retrieval

Get my Password

If you have forgotten your password, please enter your login and the system will send you an email specifying how to reset your password.



If the user doesn't know or enters wrong Security Answer they have to call support other wise.

Carrier Point User Name / Password Help

Your password has been e-mailed to the e-mail address we have on your account. If you need further assistance click here for customer support information.